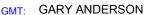


MONTHLY MEMBERSHIP PROGRESS REPORT

District 43 T

Results as of: 4/30/2014

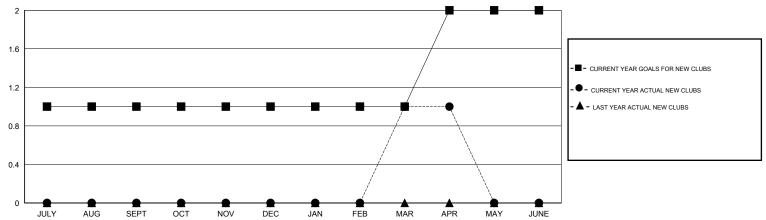


LOCATION KENTUCKY

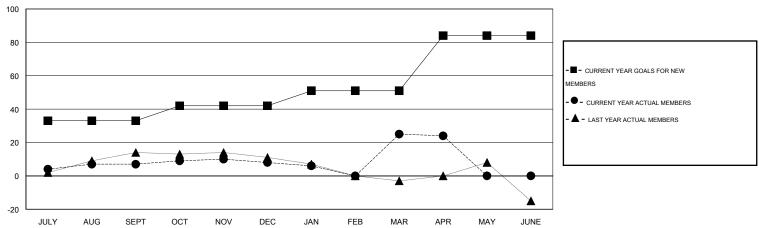
 $\mathsf{GMT}\;\mathsf{CA}\;1$

		Clubs					Members		
RESULTS FOR 2013-2014					RESULTS FOR 2013-2014				
QUARTER	NEW CLUB GOAL	ACTUAL NEW CLUBS	ACTUAL DROPPED CLUBS	ACTUAL NET GAIN/ LOSS	QUARTER	NEW MEMBER GOAL	ACTUAL TOTAL MEMBERS ADDED	ACTUAL DROPPED MEMBERS	ACTUAL NET GAIN/ LOSS
JULY/AUG/SEPT	1	0	0	0	JULY/AUG/SEPT	33	14	7	7
OCT/NOV/DEC	0	0	0	0	OCT/NOV/DEC	9	18	17	1
JAN/FEB/MAR	0	1	0	1	JAN/FEB/MAR	9	33	16	17
APR/MAY/JUNE	1	0	0	0	APR/MAY/JUNE	33	4	5	-1

GOALS AND ACTUAL NEW CLUBS CUMULATIVE



GOALS AND ACTUAL MEMBERS CUMULATIVE



DROPPED CLUBS: 0 DROPPED MEMBERS		17 CLUBS OF 30 ADDED 1 OR MORE NEW MEMBERS	GENDER DISTRIBU MALE FEMALE	TION 561 (75.20%) 185 (24.80%)	
DECEASED	7	CLICK HERE FOR HEALTH	FAMILY UNIT MEMBERS		142
CLUB CANCELLED	0	ASSESSMENT DATA			69
OTHER	38		HEAD OF HOUSEHOLD		
TOTAL	45		NON-HEAD OF HOUSEHOLD	73	